Lateral Plungers • with plastic spring and pin



Product Description

To be used for positioning and applying pressure, e.g. during painting and sandblasting.

Material

Spring

plastic

Pin

· Steel, case-hardened, blackened

Assembly

It is recommended to moisten the body.

Installation by pressing in.

Formula for calculating the center distance for

the mounting hole:

 $I_0 = z/2 + w + x$

I₀ = center distance,

y = workpiece height,

w = workpiece length,

x = coordinate dimension,

s = stroke,

z = stop diameter

Calculation dimension x:

y greater than or equal to l_2 - $d_2/2$,

then $x = d_2/2 - s$

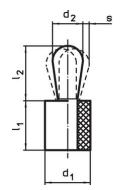
y smaller than l_2 - $d_2/2$,

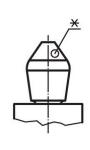
then $x = d_2/2 - s - [(l_2 - d_2/2 - y) * 0,123]$

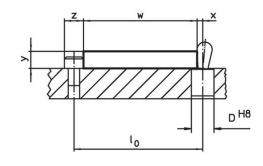
Characteristic

Version heavy spring load = green spring

Drawing







Order information

Dimens d ₁ [mn	d ₂	Spring load F max. 1) ~ [N]	I ₁ -1	ensions I ₂ ±0.5 	Stroke s [mm]	Location hole D H8 [mm]	x ²⁾ [mm]	max.	[g]	Art. No.		
Pin: Steel/pin from steel, heavy spring load												
16	10	160	16	16.9	0.8	15.9	3.4	100	15	22150.0214		

¹⁾ statistical average value

Published on: 5.5.2024

^{*}some sizes (see chart) have a deviating pin shape

²⁾ If the workpiece height (y) is less than I2-d2/2, the coordinate dimension (x) must be calculated.

Accessories

assembly tool	Dimensions d ₁ [mm]	[e]	Art. No.
	16	145	22150.0844

Compliance

RoHS compliant

Compliant according to Directive 2011/65/EU and Directive 2015/863.

Does not contain SVHC substances

No SVHC substances with more than 0.1% w/w contained - SVHC list [REACH] as of 23.01.2024.

Does not contain Proposition 65 substances

No Proposition 65 substances included. https://www.P65Warnings.ca.gov/

Free from Conflict Minerals

This product does not contain any substances designated as "conflict minerals" such as tantalum, tin, gold or tungsten from the Democratic Republic of Congo or adjacent countries.



Halder, Inc.

www.halderusa.com Page 2 of 2

Published on: 5.5.2024